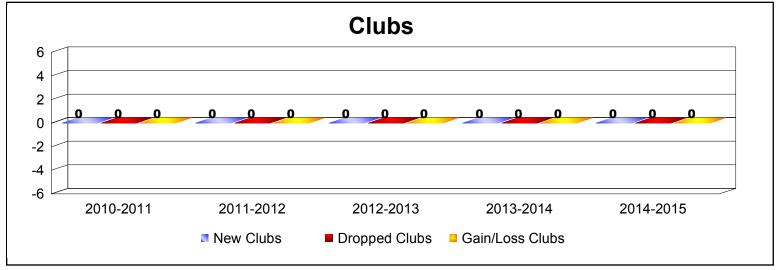
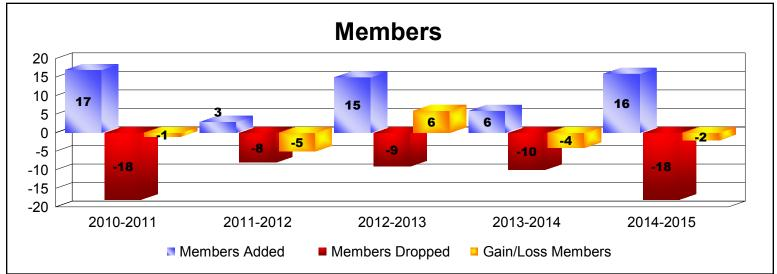
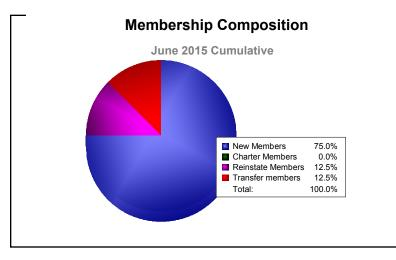
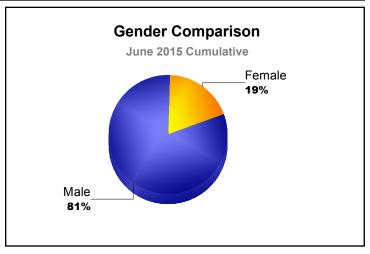
Year	New Clubs	Dropped Clubs	Gain/ Loss Clubs	New Members	Charter Members	Reinstate Members	Transfer Members	Total Member Added	Total Members Dropped	Gain/ Loss Members
2010-2011	0	0	0	11	0	2	4	17	-18	-1
2011-2012	0	0	0	2	0	0	1	3	-8	-5
2012-2013	0	0	0	14	0	1	0	15	-9	6
2013-2014	0	0	0	6	0	0	0	6	-10	-4
2014-2015	0	0	0	12	0	2	2	16	-18	-2
Average	0	0	0	9	0	1	1	11	-13	-1









District 46 NEVADA As of June 2015 Cumulative

Year	New Clubs	Dropped Clubs	Gain/ Loss Clubs	New Members	Charter Members	Reinstate Members	Transfer Members	Total Member Added	Total Members Dropped	Gain/ Loss Members
2010-2011	2	-4	-2	159	51	19	29	258	-446	-188
2011-2012	0	-3	-3	135	0	25	28	188	-246	-58
2012-2013	1	-1	0	157	44	27	19	247	-248	-1
2013-2014	1	-1	0	196	86	23	10	315	-184	131
2014-2015	1	-4	-3	161	26	8	18	213	-392	-179
Average	1	-3	-2	162	41	20	21	244	-303	-59

